













CALIFORNIA COLLEGE OF THE ARTS OAKLAND CAMPUS SITE



















Rockridge Community Planning Council Meeting

May 2022





DESIGN GUIDELINES: A PART OF THE WHOLE

THE PROPERTY



* Stays with the property no matter the project sponsor or architect * PUD, PDP, FDP to comply with the Design Guidelines

A DEVELOPMENT

Draft Environmental Impact Report (DEIR)

Planned Unit Development (PUD)


Preliminary Development Plan (PDP)

Final Development Plan (FDP)

BUILDING ON:

- + City of Oakland General Plan
- + City of Oakland Municipal Code

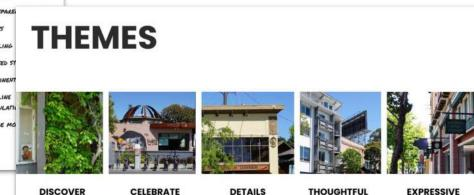




LEARNING FROM STAKEHOLDERS

WHAT WE'VE HEARD

OASIS	INVITING	NEON	PLANTING	MATURE TREES	SUBDIVIDING
CELEBRATE	WELCOMING	BRICK	TRELLIS	HISTORY	MULLIONS
CREATIVITY	WALKABILITY	TILE	WISTERIA	THE WALL	TRANSPARE
STATEMENT CORNERS	TREASURES	METAL	ROSE GARDEN	SUSTAINABILITY	Access
BREAK LARGE	STOOP PARTIES	GROUT LINES	STEPBACKS	SHADOW LINES	DETAILING
SVRFACES	SOCIAL SETBACKS	AWNINGS	ACTIVE FRONTAGE	FACADE DEPTH	EXPOSED ST
NO CURTAIN WALL	ECLECTIC	OVERHANGS	POPS OF COLOR	STREETWALL	PROMINENT
MATERIALS FROM HARDWARE STORE	WHIMSY	INDIVIDUALITY	MURALS	PARKLETS	ROOFLINE
GRAIN	CRAFT	RHYTHM	CREATIVITY	TRANSITION	ARTICULATI
SIGNAGE	WOOD	DEFINED BASE	ARTIFACTS	SCALE	FACADE MO
GLIMPSES	STUCCO	GATES	Sculpture	HEIGHT	BAYS



DISCOVER THE OASIS CREATIVITY

DETAILS OVER STYLE

NEIGHBOR

EXPRESSIVE INDIVIDUALITY

5212 BROADWAY DESIGN GUIDELINES

1 overview

- Design Intent
- Background (Location + Setting, Planning Context)
- Document Guide (Applicability, User Guide)

2 SITE PLANNING DESIGN GUIDELINES

- Buildable Areas
- Public / Private Open Space
- Streetscape Improvements

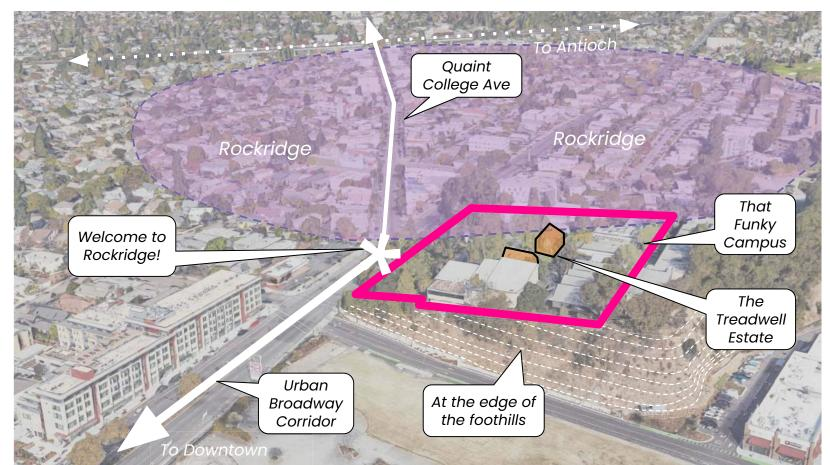
3 OPEN SPACE DESIGN GUIDELINES

- Contributing + Retained Landscape Features
- Open Space Features

$4\,$ buildings design guidelines

- Rehabilitated Historic Buildings
- New Construction Buildings

SITE DRIVERS



MESHING OF



MESHING OF



NEW HOUSING, MIXED-USE, + PUBLIC OPEN SPACE

SETTING

CONNECT + EVOLVE



COMMEMORATE + REIMAGINE Celebrating + Framing Resources



FOOTHILLS OASIS + ACTIVE CORRIDOR: Connecting Pedestrian Experiences + Embracing Topography

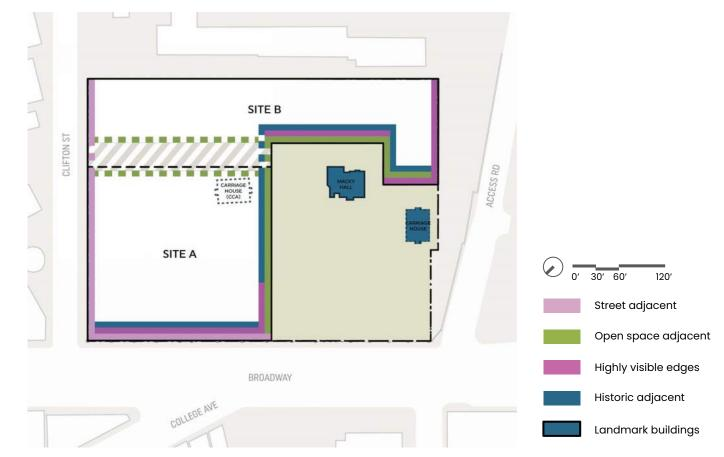


TRANSITIONAL + RELATABLE to the Rockridge Neighborhood



ECCENTRIC + PART OF A COLLECTIVE: Bringing Forward Characteristics of the Campus + Rockridge

Adjacencies and Responses






COMMEMORATE + REIMAGINE

Celebrating + Framing Resources

Celebrate landmark buildings

Rehabilitated to Secretary of **Interior's Standards**

Emphasize primary west facade and entrance



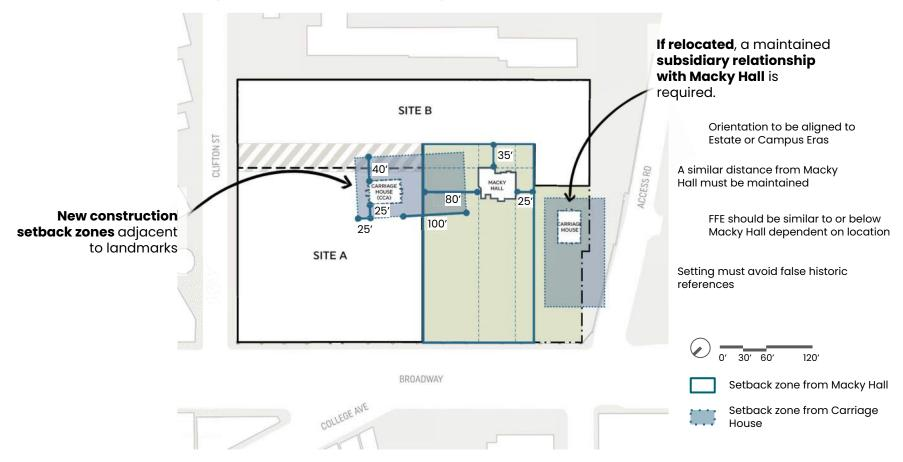
elevation differences and visual connections

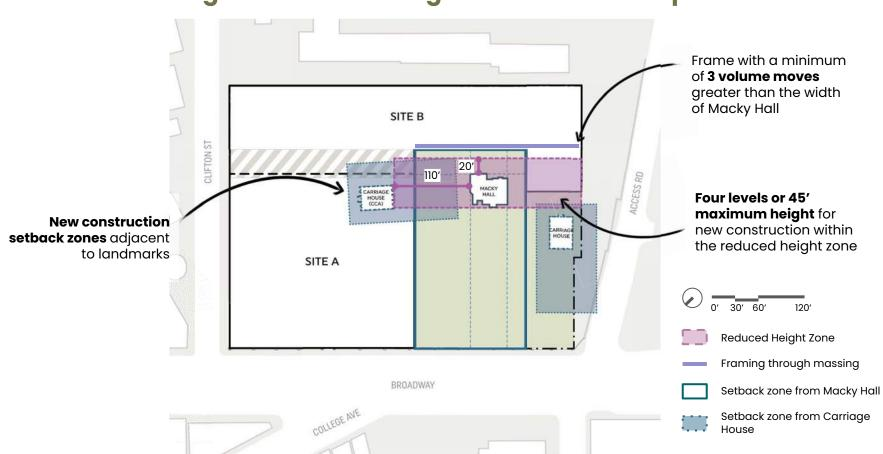
Relocation allowed if orientation aligned with Estate or Campus era and location emphasizes extant setting and relationship to Macky Hall

New larger opening

allowed of similar size, design, and location of Estate Era carriage entrance

Framing with new buildings and new landscapes





Framing with new buildings and new landscapes

Celebrate associated landscape features

Remains as a un-programmed gradually sloping lawn

The **only open lawn**, as the primary social commons

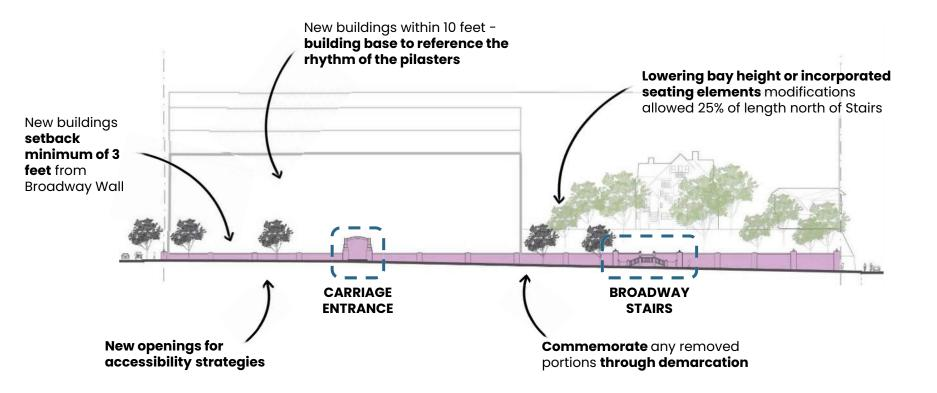


Maintained 80' wide Macky Hall View Corridor connecting Macky Hall to Broadway

Broadway Stairs continues as the primary entrance to site

ASSOCIATED LANDSCAPE FEATURES (LAWN, VIEW CORRIDOR, WALL, STAIRS)

Embracing the Broadway Wall at the street and at the new buildings



Campus Era resources



Maintain **characterdefining features** that convey historical significance

Encourage maintaining educational or institutional use

Any **relocation** to maintain historic orientation and avoid false historic relationships



COMMEMORATE STRATEGIES

Incorporate remnants of removed buildings in new buildings

> Reference materials and architectural style in new construction

Memorialize the arts culture



Retain a minimum of **4 of the 6 historic landscape features** contributing to the API and Landmark designations



BELL TOWER

CELEBRATION POLE


CARNEGIE BRICKS

FAUN SCULPTURE

STAIRS WITH CERAMIC POTS*

INFINITE FAITH

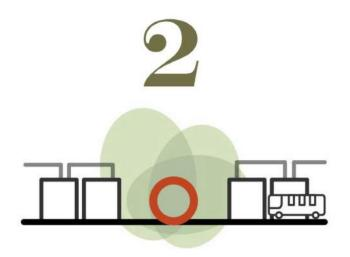
Memorialize the arts culture



Art treatments encouraged on facades facing open spaces







FOOTHILLS OASIS + ACTIVE CORRIDOR

Connecting Pedestrian Experiences + Embracing Topography



Access and visibility of publicly-accessible open space



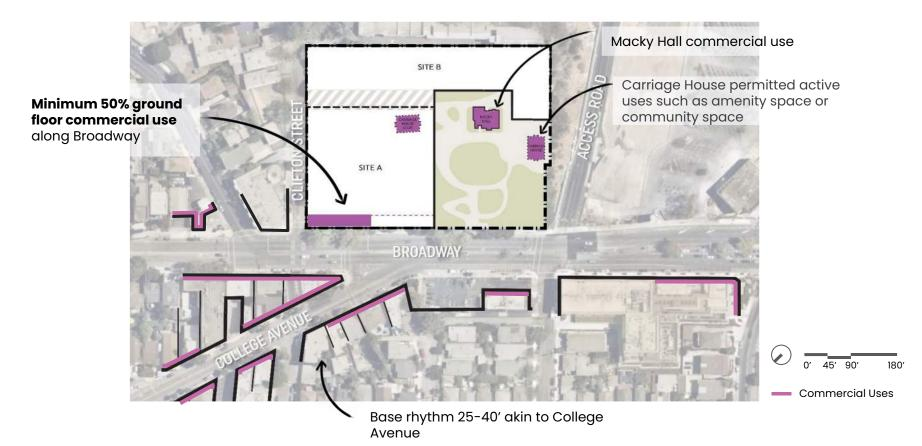
 Fortify oasis quality and visibility of open space with priority planting zones at the southwest corner of 5212



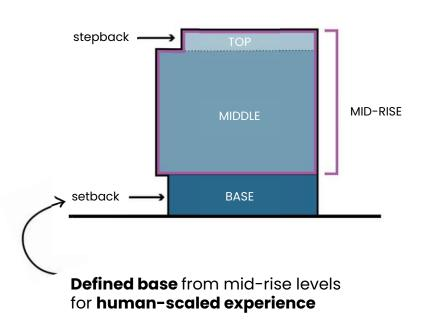
Green Terminus of College Ave.


Green Hillside view from Broadway


Connecting pedestrian experiences of the adjacent corridors



Connecting pedestrian experiences of the adjacent corridors







TRANSITIONAL + RELATABLE

to the Rockridge Neighborhood

Thoughtful neighbor

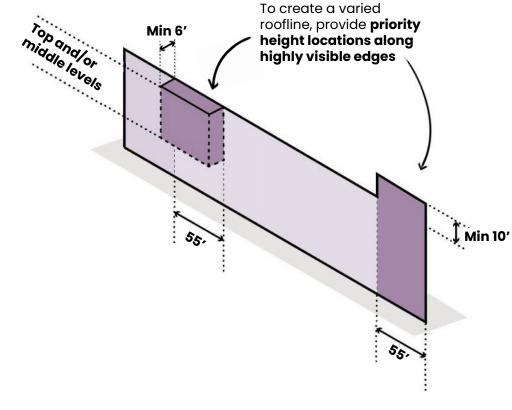
Mid-rise facade rhythm along Clifton akin to rhythm of adjacencies and Broadway Terrace buildings (25-50')

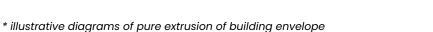


Clifton Street

Broadway Terrace Mid-rise

Height and Roofline Strategies







Projecting horizontal element



Stepbacks

Use of various strategies to articulate roofline

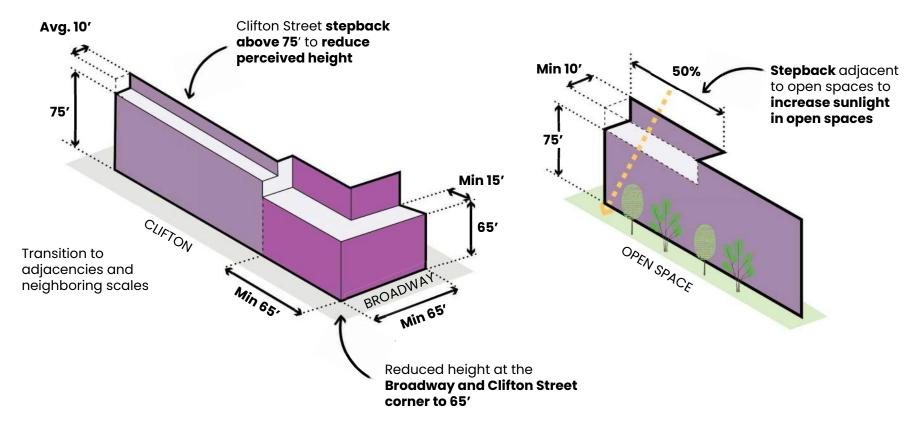


Change in material

Non-continiguous roofline



Thoughtful neighbor



Neighborhood Qualities

Transition space of 4-8' where ground floor units meet public realm



STOOPS





TRELLISES

Horizontal elements must project a minimum of 2' at the base and span a minimum of 20% of linear frontage to **frame a finer grain pedestrian scale experience**



ECCENTRIC + PART OF A COLLECTIVE

Bringing forward Campus and Rockridge qualities



Sense of Discovery in the Landscape

Three potential **open space components**, unique to character areas, **maintain these qualities** in the DG



UPPER CHARACTER AREA Varying widths defined by edges of diverse architecture LOWER CHARACTER AREA Expansive and defined by nature

FRAMED BY NATURE Buildings and art framed by nature throughout

 Art encouraged in natural settings and reimagined similar Campus Era settings



Maintain a Sense of Discovery in the Landscape




OUTDOOR ROOMS

Diverse moments to discover, vary in scale, and can highlight future art and education programming

Secondary circulation paths provide smaller scale, immersive connections



CIRCULATION PATHS



HERITAGE TREES

Retain **healthy and mature, non-invasive trees,** where feasible **Preferred materials** applied to minimum of 20% of street or open space elevations

Sense of Craft

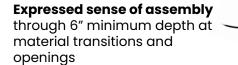












Enhanced opening depth of 12" at a minimum 35% of mid-rise level at priority height location openings





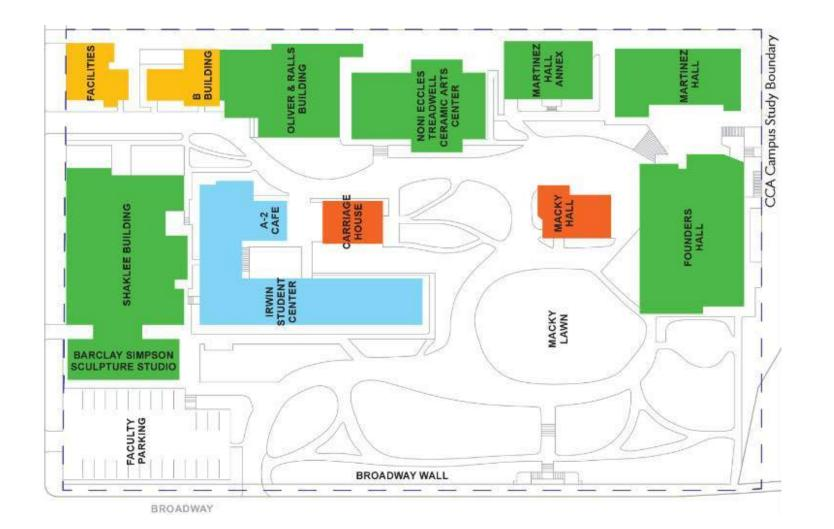


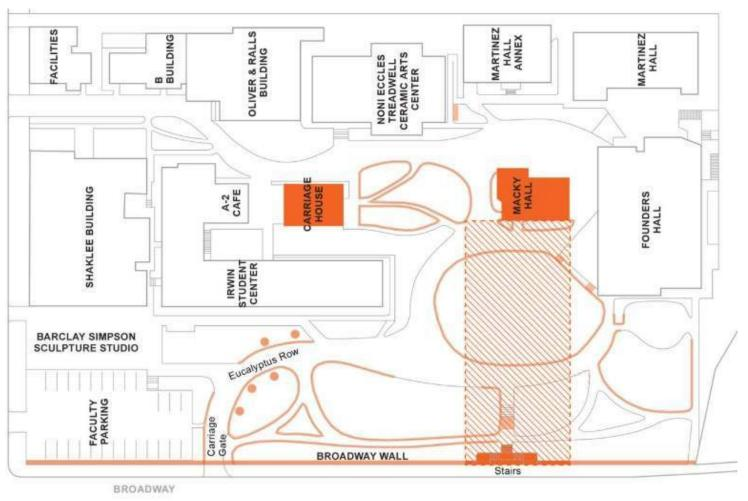
MESHING OF



Site Design—

HISTORIC RESOURCE EVALUATION





LEGEND: CALIFORNIA OF THE ARTS CAMPUS ERAS OF **BUILDING CONSTRUCTION**

EARLY ESTATE (1890-1921) EARLY CCAC ERA (1922-1944) POST-WWII CCAC ERA (1945-1964) CCAC CONTINUED DEVELOPMENT (1965-1992)

LEGEND: TREADWELL ESTATE: NATIONAL REGISTER / OAKLAND LANDMARK





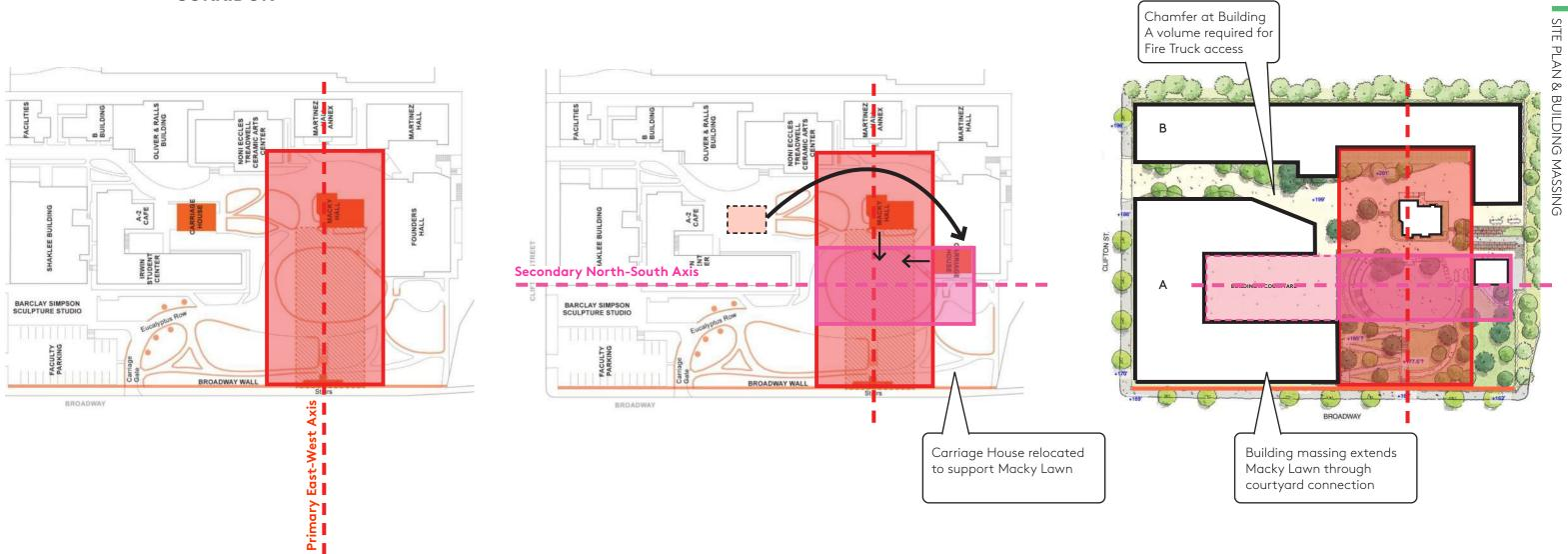
SITE PLAN & BUILDING MASSING



BUILDING DESIGN CONCEPT DIAGRAMS

TREADWELL ESTATE / MACKY HALL VIEW CORRIDOR

MACKY LAWN & CARRIAGE HOUSE RELOCATION





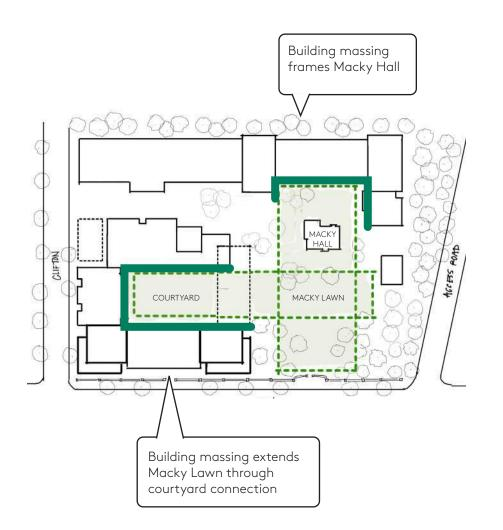




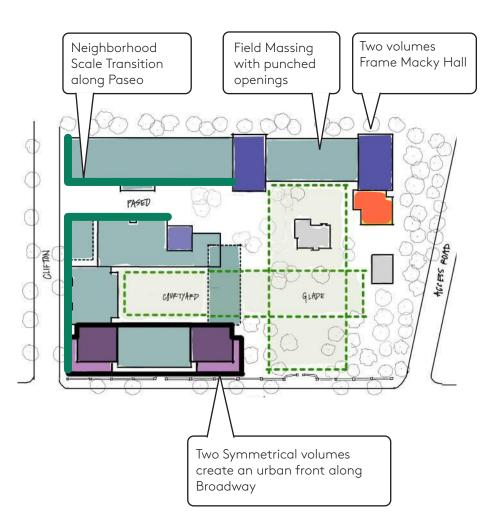


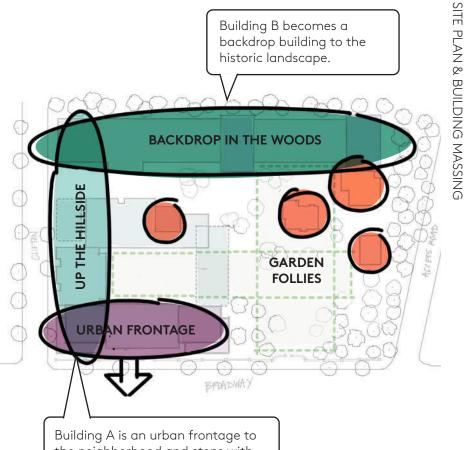
BUILDING DESIGN CONCEPT DIAGRAMS

BUILDING PARTI: SITE RESPONSE



BUILDING MASSING STRATEGY





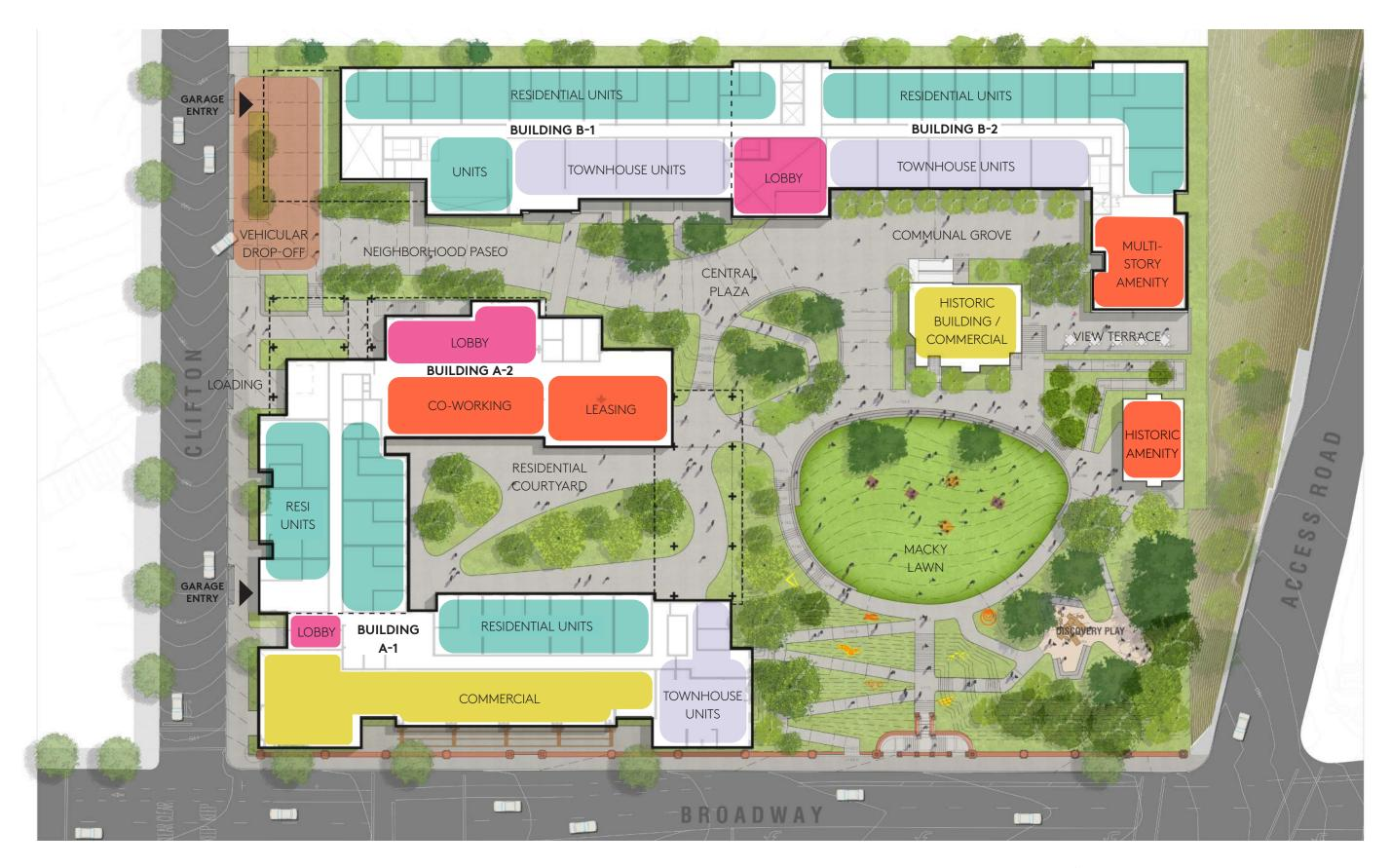


PLAN CONCEPT

the neighborhood and steps with the topography up the hillside.

Emerald ecb

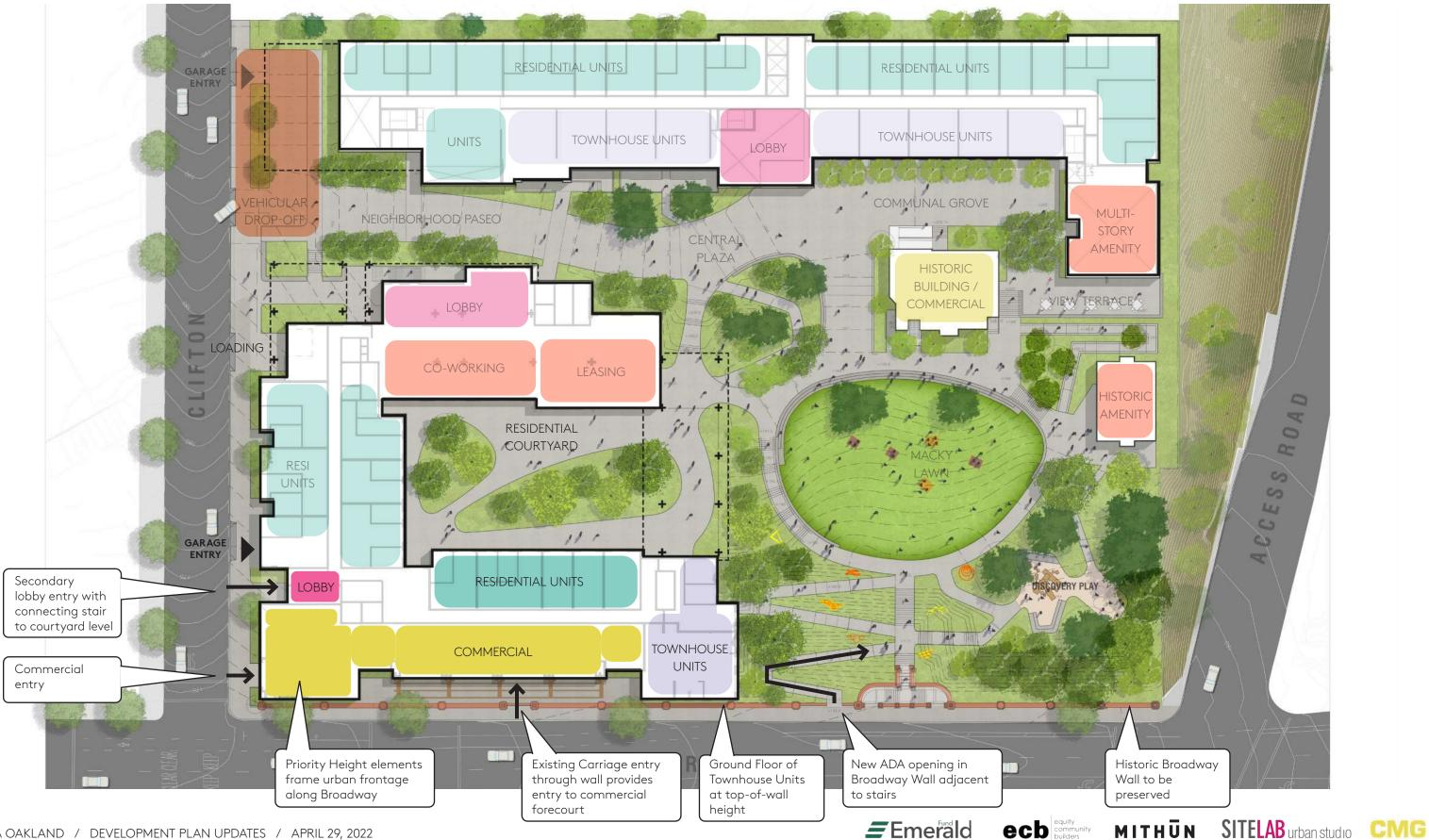




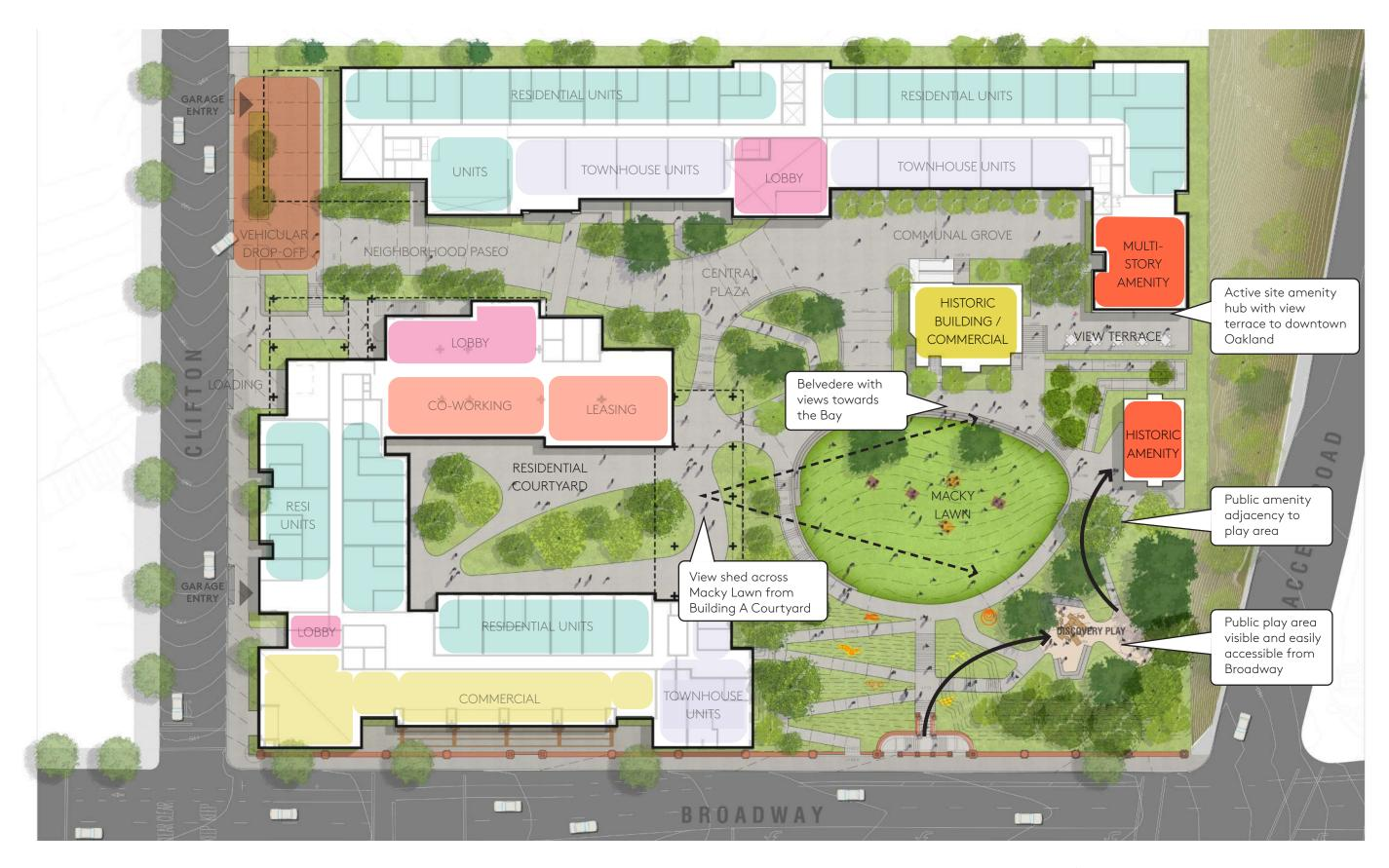










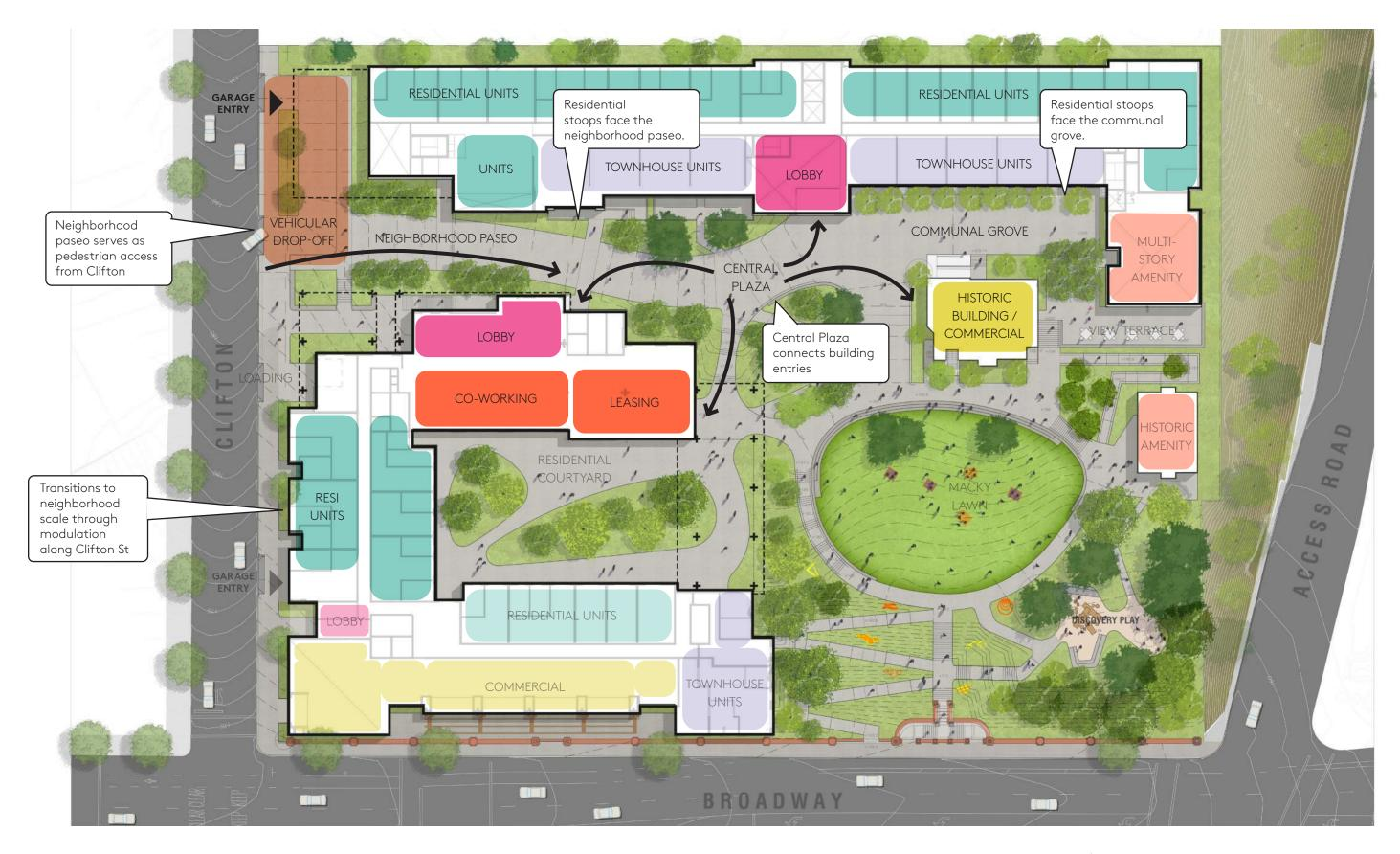






ecb equity community builders MITHŪN SITELAB urban studio CMG





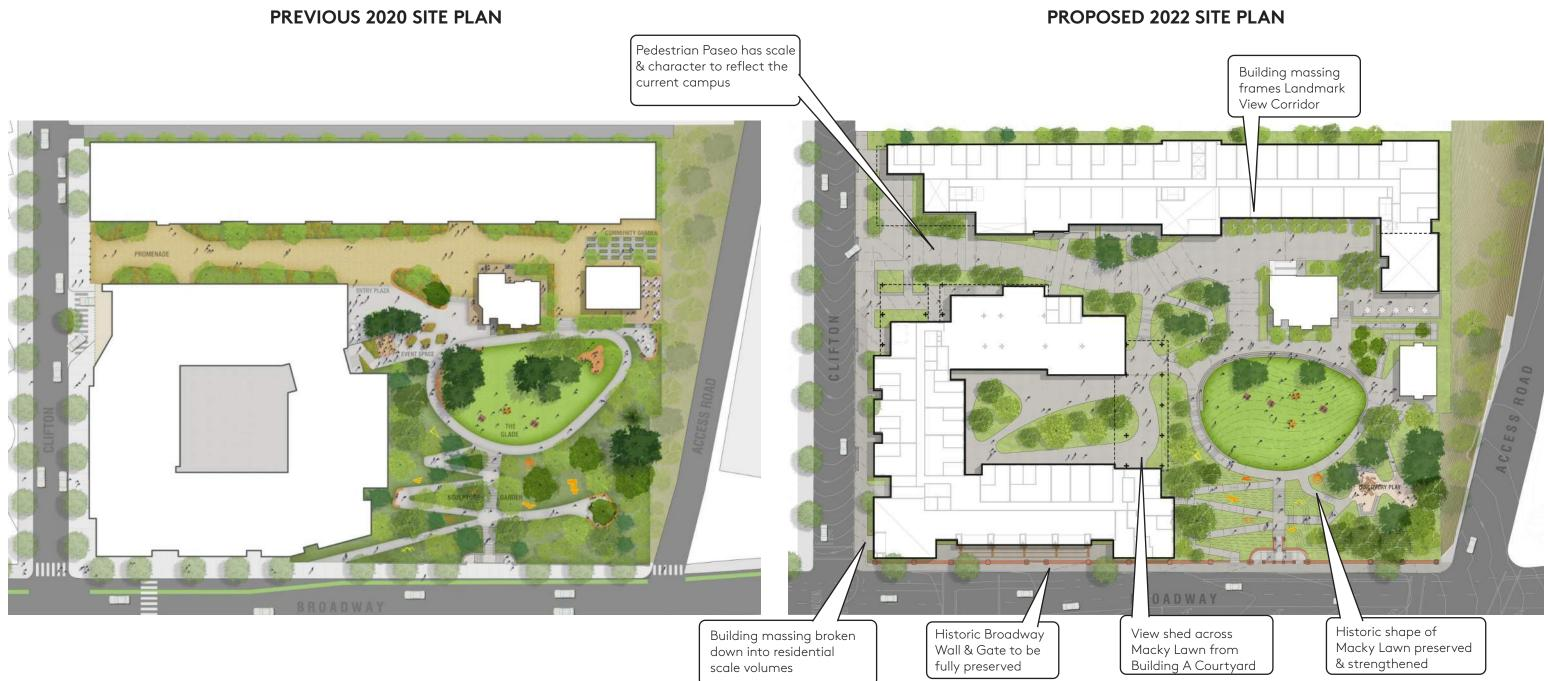




ecb equity community builders MITHŪN SITELAB urban studio CMG



SITE PLAN COMPARISON



CCA OAKLAND / DEVELOPMENT PLAN UPDATES / APRIL 29, 2022







SITE CONCEPT IMAGERY





LANDSCAPE DESIGN



Building Precedent & Design—

SITE INFLUENCES



BARCLAY SIMPSON SCULPTURE STUDIO, CCA CAMPUS



MACKY HALL AND FOUNDER'S HALL JUXTAPOSITION, CCA CAMPUS



FOUNDER'S HALL, CCA CAMPUS



MARTINEZ HALL, CCA CAMPUS



NONI ECCLES



PRECEDENT & DESIGN

KEY CHARACTERISTICS

- Building Massing steps with sloped topography
- Juxtaposition of old and new
- Attention to material and craft at the ground level / pedestrian scale
- Varied architectural styles important to site history
- Range of building materials with exposed tectonics and structure

OLIVER AND RALLS BUILDING



ecb equity MITHŪN SITELAB urban studio CMG



NEIGHBORHOOD CONTEXT & CRAFTSMAN INFLUENCES



CHICK HOUSE, OAKLAND 1914, BERNARD MAYBECK



ROCKRIDGE BRANCH LIBRARY, COLLEGE AVE, OAKLAND, CA



ROCKRIDGE MARKET HALL, COLLEGE AVE



COLLEGE AVE



COLLEGE AVE





HOUSE IN ROCKRIDGE

KEY **CHARACTERISTICS**

- Vine trellises used to integrate buildings and landscape
- Layered approach to street: building edge, entry, garden
- Individual unit entries are above • the sidewalk grade with stairs and porches before front door
- Pedestrian scale at sidewalk edge with canopies, modulated openings, texture, and craft

PRECEDENT & DESIGN



CALIFORNIA ARTS & CRAFTS LARGE SCALE HISTORIC INSPIRATION



THE CLAIRMONT HOTEL, BERKELEY, 1915, DICKEY & REED



THE MARGARET BAYLOR INN, SANTA BARBARA, 1927, JULIA MORGAN



THE SHATTUCK HOTEL, BERKELEY



BERKELEY CITY WOMEN'S CLUB, 1930, JULIA MORGAN



OAKLAND YWCA, 1915, JULIA MORGAN

- •
- Light colored primary facade material
- •





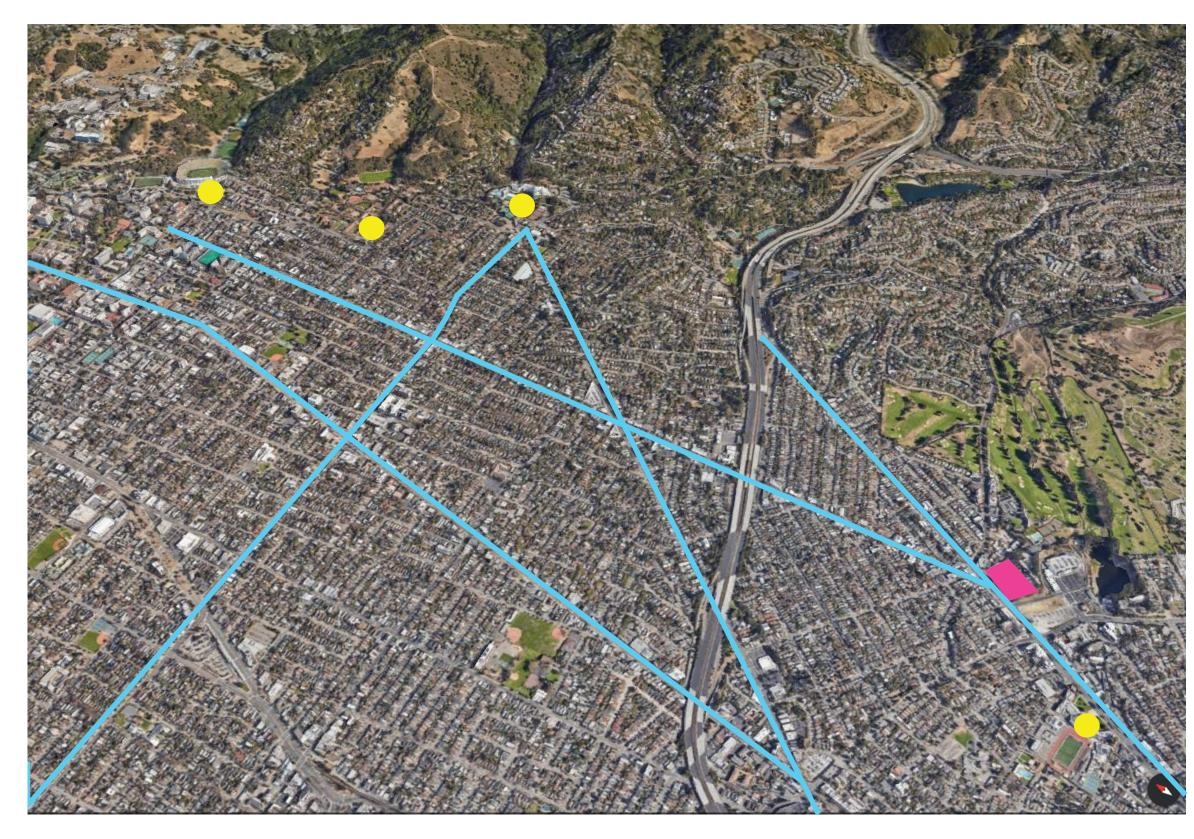
KEY CHARACTERISTICS

- Modulated by mass and volume
 - Vertical tower elements define corners
- Primary facade are simple with regular rhythm of punched openings
 - Mix of masonry and cement plaster materials
- Building composition includes top middle base organization
- Top floor is set back with deep openings or recessed


Emerald ecb MITHŪN SITELAB urban studio **CMG**



NEIGHBORHOOD CONTEXT: URBAN/HILLSIDE LANDMARKS













Emerald ecb MITHŪN SITELAB urban studio CMG



DENT

DESIGN

CONTEMPORARY INSPIRATION



CARLSBERG APMTS, COPENHAGEN, DK, PETERSEN




KILLESBERGHÖHE STUTTGART, GERMANY, 2012, KCA



10 BOND, NEW YORK, SELLDORF ARCHITECTS



11-19 JANE STREET, NY, 2021 DAVID CHIPPERFIELD



KENNEL CLUB, LONDON, SQUIRE & PARTNERS



WORKER HOUSING, NORTH WEST CAMBRIDGE, 2021, STANTON WILLIAMS



KEY CHARACTERISTICS

- Regular rhythm of punched openings and depth of fenestration
- Building composition includes top middle base organization
- Integration of trellis structure to define base and top
- Modulated by mass and volume
- Light colored primary facade material with secondary materials to integrate craftsman detailing
- Integrity of craft, materiality, and structural expression

MITHŪN SITELAB urban studio CMG



PRECEDENT & DESIGN

SKETCH RENDERING: AERIAL FROM NORTHWEST





MITHŪN SITELAB urban studio CMG



SKETCH RENDERING: BROADWAY & CLIFTON







SKETCH RENDERING: BROADWAY WALL AND GATE





PRECEDENT & DESIGN



SKETCH RENDERING: BROADWAY LOOKING NORTH







SKETCH RENDERING: MACKY LAWN & HALL





SITE PLAN & BUI DING MASSING



SKETCH RENDERING: BUILDING A FROM MACKY LAWN









SKETCH RENDERING: BUILDING A FROM THE PLAZA





SITE PLAN & BUILDING MASSING



SKETCH RENDERING: BUILDING B & MACKY HALL







SKETCH RENDERING: CLIFTON STREET







SITE PLAN & BUILDING MASSING

ELEVATIONS: BROADWAY & CLIFTON











ELEVATION: BROADWAY (WEST)







SITE PLAN & BUILDING MASSING

PROGRAM



Emerald ecb with mithun SITELAB urban studio CMG

